

# Product datasheet

info@arigobio.com

# ARG44622 anti-Annexin A3 antibody

Package: 50 μg Store at: -20°C

### Summary

Product Description Mouse Monoclonal antibody recognizes Annexin A3

Tested Reactivity Hu

Tested Application IHC-P, IP, WB

Host Mouse

Clonality Monoclonal

Isotype IgG1

Target Name Annexin A3

Species Human

Conjugation Un-conjugated

Alternate Names ANXA3; Annexin A3; ANXA3; Inositol 1,2-Cyclic Phosphate 2-Phosphohydrolase; Placental Anticoagulant

Protein III; 35-Alpha Calcimedin; Lipocortin III; Annexin-3; PAP-III; Annexin III (Lipocortin III, 1,2-Cyclic-Inositol-Phosphate Phosphodiesterase, Placental Anticoagulant Protein III, Calcimedin 35-Alpha);

Annexin III (Lipocortin III); Calcimedin 35-Alpha; Annexin III

## **Application Instructions**

Application table	Application	Dilution
	IHC-P	10 μg/mL
	IP	5 μg/mL
	WB	1 µg/mL
Application Note	* The dilutions indicate recommended starting dilutions and the optimal dilutions or concentrations should be determined by the scientist.	

# **Properties**

Form Liquid

Purification Protein A purification

Buffer PBS with 0.09% sodium azide

Preservative 0.09% sodium azide

Storage instruction For continuous use, store undiluted antibody at 2-8°C for up to a week. For long-term storage, aliquot

and store at -20°C or below. Storage in frost free freezers is not recommended. Avoid repeated freeze/thaw cycles. Suggest spin the vial prior to opening. The antibody solution should be gently mixed

before use.

Note For laboratory research only, not for drug, diagnostic or other use.

## Bioinformation

Gene Symbol ANXA3

Gene Full Name Annexin A3

Background This gene encodes a member of the annexin family. Members of this calcium-dependent phospholipid-

binding protein family play a role in the regulation of cellular growth and in signal transduction

pathways. This protein functions in the inhibition of phopholipase A2 and cleavage of inositol 1,2-cyclic phosphate to form inositol 1-phosphate. This protein may also play a role in anti-coagulation. [provided

by RefSeq, Jul 2008]

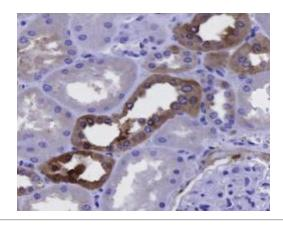
Function Inhibitor of phospholipase A2, also possesses anti-coagulant properties. Also cleaves the cyclic bond of

inositol 1,2-cyclic phosphate to form inositol 1-phosphate. [UniProt]

Calculated Mw 36 kDa


PTM Acetylation, Phosphoprotein. [UniProt]

#### **Images**



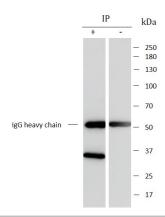
#### ARG44622 anti-Annexin A3 antibody IHC-P image

Immunohistochemistry: Human kidney stained with ARG44622 anti-Annexin A3 antibody at 5  $\mu$ g/mL dilution.



#### ARG44622 anti-Annexin A3 antibody WB image

Western blot: HeLa stained with ARG44622 anti-Annexin A3 antibody at 1  $\mu g/mL$  dilution.



# ARG44622 anti-Annexin A3 antibody IP image

Immunoprecipitation: HeLa lysate immunoprecipitated and stained with ARG44622 anti-Annexin A3 antibody.